

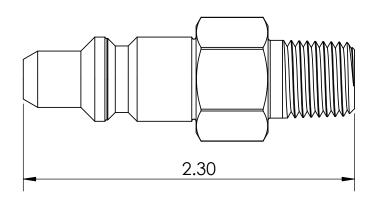
PROPRIETARY AND CONFIDENTIAL
THE INFORMATION CONTAINED IN THIS

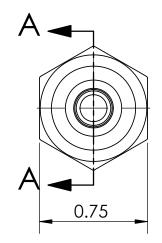
DRAWING IS THE SOLE PROPERTY OF ULTRA PRESSURE COMPONENTS. ANY

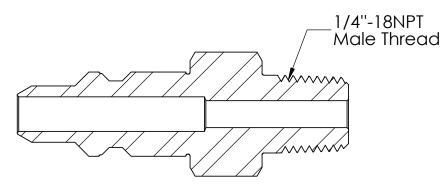
ULTRA PRESSURE COMPONENTS IS

PROHIBITED.

REPRODUCTION IN PART OR AS A WHOLE WITHOUT THE WRITTEN PERMISSION OF







TITLE:

SECTION A-A

2

	UNLESS OTHERWISE SPECIFIED:
REVISION NOTES AND DATES	ALL DIMENSIONS ARE IN INCHES TOLERANCES AS FOLLOWS: I PLACE DECIMAL (.0): ±.030 2 PLACE DECIMAL (.00): ±.020 3 PLACE DECIMAL (.000): ±.010
	ANGLES: ±2°
	BREAK ALL EDGES: .010015 FILLETS & ROUINDS: R.015 - 0.30
	THREADS UNIFIED CLASS 2A - 2B CHAMFER THREADS 45° TO ROOT

DRAWN BM 9/26/24

CHECKED KH 9/26/24

DATE STARTED IN PRODUCTION:

9/26/24

HPC600 Nipple x 1/4" NPT Male 15,000 psi

ULTRA PRESSURE COMPONENTS HOUSTON, TX



SIZE	DWG.	NO. PC600-1-4N	М	REV Y
SCALE	: 1.5:1	WEIGHT: 0.15	SHEE	T 1 OF 1

5 4 3

30° CHAMFER IS OPTIONAL

FOR MALE THREADS ONLY

1