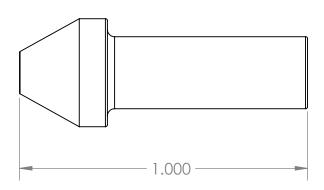
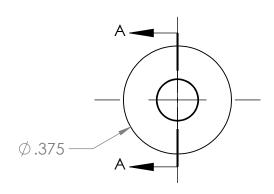
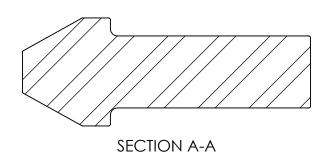


5







		UNLESS OTHERWISE SPECIFIED: 1) DIMENSIONS ARE IN INCHES 2) TOLERANCES: FRACTIONAL± 1/64" ANGULAR: MACH± 2° ONE PLACE DECIMAL±.010 THREE PLACE DECIMAL±.010	DRAWN	NAME MH	DATE 07/18/2013	ULTRA PRESSURE COMPONENTS HOUSTON, TX			1TS
			CHECKED	KH	07/18/2013	TITLE:			
			DATE STARTED IN PRODUCTION:		1/4" Medium Pressure Plug 20,000 psi				
			07/18/2013						
PROPRIETARY AND CONFIDENTIAL		3) THREADS UNIFIED CLASS 2A - 2B							
THE INFORMATION CONTAINED IN THIS DRAWING IS THE SOLE PROPERTY OF ULTRA PRESSURE COMPONENTS. ANY REPRODUCTION IN PART OR AS A WHOLE WITHOUT THE WRITTEN PERMISSION OF ULTRA PRESSURE COMPONENTS IS PROHIBITED.		4) SURFACE FINISH 63uin Ra 5) CHAMFER THREADS: MALE - 30° TO ROOT FEMALE - 45° TO ROOT				F 10 1D 11 1		REV	
			uura	(5)	MG	A 5406P-4M Y			Y
					an handle Pressure	SCALE: 3:1	WEIGHT: 0.02	SHEET 1	OF 1

4 3 2